

Note: This datasheet may be out of date. Please download the latest datasheet of BLA2AAG102SN4# from the official website of Murata Manufacturing Co., Ltd. http://www.murata.com/en-gb/products/productdetail?partno=BLA2AAG102SN4%23

BLA2AAG102SN4#

"#"at the end indicates the package specification code.

In Production RoHS REACH

< List of part numbers with package codes > BLA2AAG102SN4B BLA2AAG102SN4D BLA

BLA2AAG102SN4J



### Applications

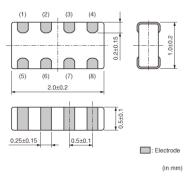
| Unsuitable   | Please be sure to read and comply with     |  |
|--------------|--|--|
| Applications | these "Precautions for use."               |  |
|              | Consumer equipment,Medical                 |  |
|              | equipment [GHTF A/B/C] except for          |  |
|              | implant & surgery & auto injector,         |  |
|              | Industrial equipment except for            |  |
|              | transportation & facility & energy         |  |
|              | equipment                                  |  |
| Specific     | Please refer to Our Website and            |  |
| Applications | specifications, etc. for information about |  |
|              | the performance, functions, quality,       |  |
|              | management, and safety required for        |  |
|              | the above applications, and use            |  |
|              | Products after confirming the              |  |
|              | performance and reliability of the actual  |  |
|              | Product.                                   |  |
| Recommended  | Consumer equipment                         |  |
| Applications |  |  |

### Packaging Information

| Packaging | Specifications   | Standard<br>Packing<br>Quantity |
|-----------|------------------|---------------------------------|
| В         | Bulk(Bag)        | 1000                            |
| D         | 180mm Paper Tape | 10000                           |
| J         | 330mm Paper Tape | 50000                           |

## Appearance & Shape





1 of 4

#### Attention

1. This datasheet is downloaded from the website of Murata Manufacturing Co., Ltd. Therefore, it's specifications are subject to change or our products in it may be discontinued

without advance notice. Please check with our sales representatives or product engineers before ordering.

2. This datasheet has only typical specifications because there is no space for detailed specifications.

Therefore, please review our product specifications or consult the approval sheet for product specifications before ordering.






Product Search Data Sheet

Note: This datasheet may be out of date. Please download the latest datasheet of BLA2AAG102SN4# from the official website of Murata Manufacturing Co., Ltd.

http://www.murata.com/en-gb/products/productdetail?partno=BLA2AAG102SN4%23

# BLA2AAG102SN4#

"#"at the end indicates the package specification code.



# 1. BLA2AA/2AB series has 4 circuits in 2.0x1.0mm body with 0.5mm pitch.

- 2. Provides attenuation across a broad frequency range. Two types of impedance characteristics are available, one is for general signal line and the other is for high speed signal line.
- 3. Original inner electrode structure enables extra low crosstalk.
- 4. The nickel barrier structure of the external electrodes provides excellent solder heat resistance.

Applications

Notebook size PCs, PDAs and other compact size digital equipment

Attention

1. This datasheet is downloaded from the website of Murata Manufacturing Co., Ltd. Therefore, it's specifications are subject to change or our products in it may be discontinued

without advance notice. Please check with our sales representatives or product engineers before ordering.

2. This datasheet has only typical specifications because there is no space for detailed specifications.

Therefore, please review our product specifications or consult the approval sheet for product specifications before ordering

2 of 4



# BLA2AAG102SN4#

Note: This datasheet may be out of date. Please download the latest datasheet of BLA2AAG102SN4# from the official website of Murata Manufacturing Co., Ltd.

http://www.murata.com/en-gb/products/productdetail?partno=BLA2AAG102SN4%23

"#"at the end indicates the package specification code.



### Specifications

| Shape                              | SMD            |
|------------------------------------|----------------|
| Size Code (in inch)                | 0804           |
| Length                             | 2.0mm          |
| Length Tolerance                   | ±0.2mm         |
| Width                              | 1.0mm          |
| Width Tolerance                    | ±0.2mm         |
| Thickness                          | 0.5mm          |
| Thickness Tolerance                | ±0.1mm         |
| Operating Temperature<br>Range     | -55°C to 125°C |
| Mass(typ.)                         | 0.005g         |
| Number of Circuit                  | 4              |
| Rated Current (at 85°C)            | 50mA           |
| Rated Current (at 125°C)           | 50mA           |
| DC Resistance(max.)                | 1.3Ω           |
| Impedance (at 100MHz)              | 1000Ω          |
| Impedance (at 100MHz)<br>Tolerance | ±25%           |
| Size Code (in mm)                  | 2010           |

#### 3 of 4

#### Attention

1. This datasheet is downloaded from the website of Murata Manufacturing Co., Ltd. Therefore, it's specifications are subject to change or our products in it may be discontinued

without advance notice. Please check with our sales representatives or product engineers before ordering.

2. This datasheet has only typical specifications because there is no space for detailed specifications.

Therefore, please review our product specifications or consult the approval sheet for product specifications before ordering.



Product Search Data Sheet



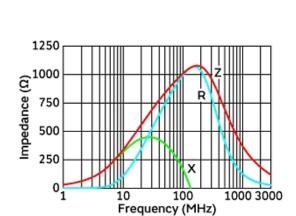
BLA2AAG102SN4#

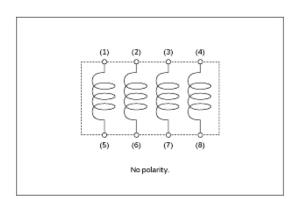
Note: This datasheet may be out of date. Please download the latest datasheet of BLA2AAG102SN4# from the official website of Murata Manufacturing Co., Ltd.

http://www.murata.com/en-gb/products/productdetail?partno=BLA2AAG102SN4%23

"#"at the end indicates the package specification code.







### Impedance-Frequency Characteristics

**Equivalent Circuit** 

1. This datasheet is downloaded from the website of Murata Manufacturing Co., Ltd. Therefore, it's specifications are subject to change or our products in it may be discontinued

without advance notice. Please check with our sales representatives or product engineers before ordering.

2. This datasheet has only typical specifications because there is no space for detailed specifications.

Therefore, please review our product specifications or consult the approval sheet for product specifications before ordering.

4 of 4