

## INOVATOR IN ELECTRONICS

TZR1Z040A001R00

Note: This datasheet may be out of date.

Please download the latest datasheet of TZR1Z040A001R00 from the official website of Murata Manufacturing Co., Ltd.

http://www.murata.com/en-gb/products/productdetail?partno=TZR1Z040A001R00

Discontinued

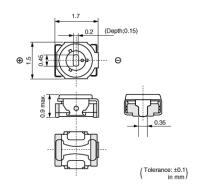






# Appearance & Shape







## **Features**

- 1. Ultra-small and thin with external dimensions of
- 1.5(W)x1.7(L)x0.85(H)mm

(80% less in volume than the current product).

2. Unique construction with no plastic material provides superior soldering heat

3. Suitable for high frequency circuit due to high self-resonant frequency

(6.2GHz of TZR1Z010 at 1.0pF setting).



# Packaging Information

Packaging	Specifications	Standard Packing Quantity
R00	180mm Embossed Tape	3000

1 of 3

#### Attention

1. This datasheet is downloaded from the website of Murata Manufacturing Co., Ltd. Therefore, it's specifications are subject to change or our products in it may be discontinued without advance notice. Please check with our sales representatives or product engineers before ordering.

 $2. This \ data{sheet has only typical specifications because there is no \ space for \ detailed \ specifications.}$ 

Therefore, please review our product specifications or consult the approval sheet for product specifications before ordering





# TZR1Z040A001R00

Note: This datasheet may be out of date.

Please download the latest datasheet of TZR1Z040A001R00 from the official website of Murata Manufacturing Co., Ltd.

http://www.murata.com/en-gb/products/productdetail?partno=TZR1Z040A001R00



# **Specifications**

Shape	SMD
Operating Temperature	-25°C to 85°C
Range	
Thickness	0.85mm
Thickness Tolerance	±0.05
Rated Voltage	25Vdc
Cmin.(max.)	1.5pF
Cmax.	4pF
Cmax. Tolerance	+100/-0%
Adjustment Direction	Тор
тс	NP0±500ppm/°C
Q	300min. at 1MHz, Cmax.
Withstanding Voltage	55Vdc
Insulation Resistance(min.)	10000ΜΩ
Torque	0.1 to 1.0mNm
Mass	0.009g

2 of 3

#### Attention

1.This datasheet is downloaded from the website of Murata Manufacturing Co., Ltd. Therefore, it's specifications are subject to change or our products in it may be discontinued without advance notice. Please check with our sales representatives or product engineers before ordering.

 $2. This \ data{sheet has only typical specifications because there is no space for \ detailed \ specifications.}$ 

Therefore, please review our product specifications or consult the approval sheet for product specifications before ordering.



## INOVATOR IN ELECTRONICS

TZR1Z040A001R00

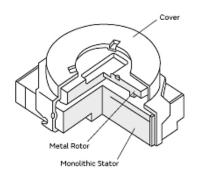
Note: This datasheet may be out of date.

Please download the latest datasheet of TZR1Z040A001R00 from the official website of Murata Manufacturing Co., Ltd.

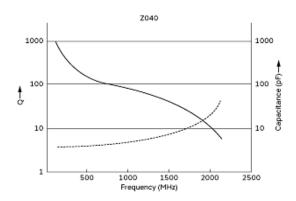
http://www.murata.com/en-gb/products/productdetail?partno=TZR1Z040A001R00



# **Product Data**



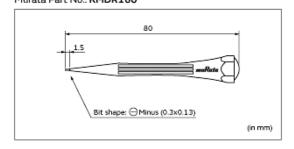
# Constructions



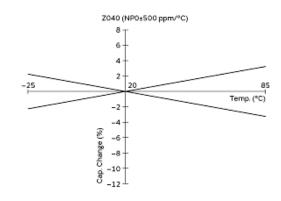
### Frequency Characteristics

Please use the following recommended screwdriver. You can order this driver with part number below. Though you can also adjust the capacitance value by commercial products, please use one which has the same head size as the driver below.

#### Screwdriver for Manual Adjustment Murata Part No.: KMDR160



#### Recommended Screwdriver



Temp. Coeff. Characteristics

3 of 3

#### Attention

- 1. This datasheet is downloaded from the website of Murata Manufacturing Co., Ltd. Therefore, it's specifications are subject to change or our products in it may be discontinued without advance notice. Please check with our sales representatives or product engineers before ordering.
- 2. This datasheet has only typical specifications because there is no space for detailed specifications.

Therefore, please review our product specifications or consult the approval sheet for product specifications before ordering.

