


# **Datasheet of SAW Device**

# SAW Single Filter for Band12 / Unbalanced / 5pin /1109

Murata PN: SAFFB737MAA0F0A

- Feature
  - ➤ For Diversity
  - Small Size



Note: This Murata SAW Component is Consumer grade product and applicable for Cellular phone or similar end devices.

Please also read Important Notice at the end of this document.





Operating temperature
 Storage temperature
 Input Power
 D.C. Volatage between the terminals
 -30 to +85 deg.C
 +40 to +85 deg.C
 +15 dBm 2000 h
 3V (25+/-2 deg.C)

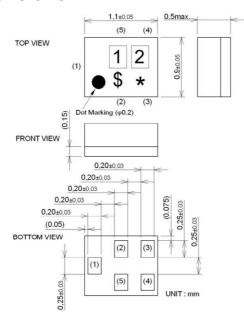
Minimum Resistance between the terminals : 10M ohm
 RoHS compliance : Yes
 ESD (ElectroStatic Discharge) sensitive device



### Package Dimensions & Recommended Land Pattern

unit: mm

### **Dimensions**



Marking: Laser Printing

\*: Month code

\$: Date code

1:X

2 : U

#### **Terminal Number**

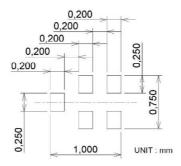
(1): Unbalanced port

(4): Unbalanced port

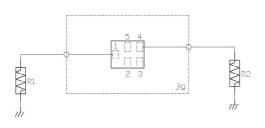
Others: GND

Notice) Please refer to Measurement Circuit for Port information in detail.

#### Land Pattern



### Measurement Circuit (Top Thru View)



R1 : 50 ohm	
R2 : 50 ohm	



Electrical Characteristic < Single Filter >

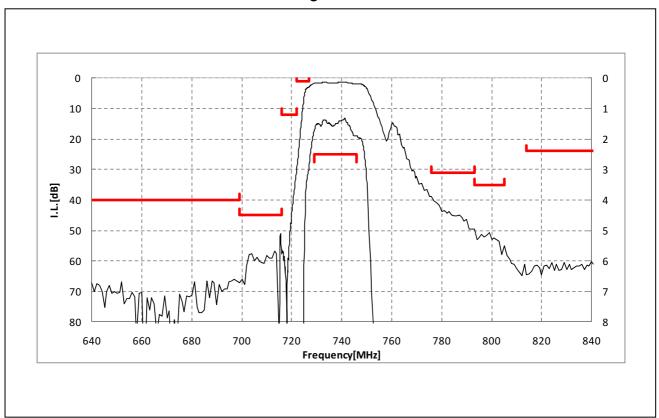
Electrical Characteristic > Single Filter >										
	ltem			Characteristics			Unit	Note		
				( -30 to +85 deg.C )						
					typ.*	max.				
Center Frequency				min.	737.5		MHz			
Insertion Loss	729.	to 746.	MHz		1.9	2.5	dB			
	729.	to 746.	MHz		1.9	2.4	dB	-20 to +85deg.C		
	729.	to 746.	MHz		1.9	2.2	dB	+23 to +27deg.C		
Ripple Deviation	729.	to 746.	MHz		0.6	1.5	dB			
VSWR	729.	to 746.	MHz		1.8	2.0				
Absolute Attenuation	1.	to 699.	MHz	40	60		dB			
		30.	MHz	50	72		dB	Rx -Tx		
	699.	to 716.	MHz	45	52		dB	Tx		
	716.	to 722.	MHz	12	31		dB	U700 Tx Jammer		
	722.	to 727.	MHz	1.0	2.1		dB	Cell Tx Jammer, IM2		
	776.	to 793.	MHz	31	38		dB	Upper 700 MHz Tx Jammer		
	793.	to 805.	MHz	35	49		dB	оррен тоо ни <u>на</u> ти осините.		
	814.	to 6000.	MHz	24	30		dB			
	1710.	to 1755.	MHz	43	49		dB	B4 Tx CA		
	1850.	to 1910.	MHz	41	47		dB	B2 Tx CA		
	2187.	to 2238.	MHz	40	44		dB	3f		
	2400.	to 2500.	MHz	39	44		dB	ISM2.4		
	4900.	to 5950.	MHz	25	31		dB	ISM 5G		
	6561.	to 6714.	MHz	18	24		dB	9f		
	7290.	to 7460.	MHz	12	17		dB	10f		
	8019.	to 8206.	MHz	5.0	11.0		dB	11f		
	8748.	to 8952.	MHz	5.0	9.0		dB	12f		
	9477.	to 9698.	MHz	6.0	11.0		dB	13f		
	10206.	to 10444.	MHz	8.0	12.0		dB	14f		
	10935.	to 11190.	MHz	9.0	13.0		dB	15f		
	11664.	to 11936.	MHz	10	14		dB	16f		
	12393.	to 12682.	MHz	10	14		dB	17f		
	12333.	[0 12002.	IVII IZ	10	<del>  '</del>		uБ	171		
	-									
					<del>                                     </del>					
					<del>                                     </del>					
					<u> </u>					
	-									
					-					
				<del>                                     </del>	<del>                                     </del>					
					<del>                                     </del>					
	-									
					<del>                                     </del>					
	-			<del>                                     </del>	<del>                                     </del>					
				1	-					
	-			}	-					
	-			}						
	-			}	-					
	-			1	-					
				l				1		

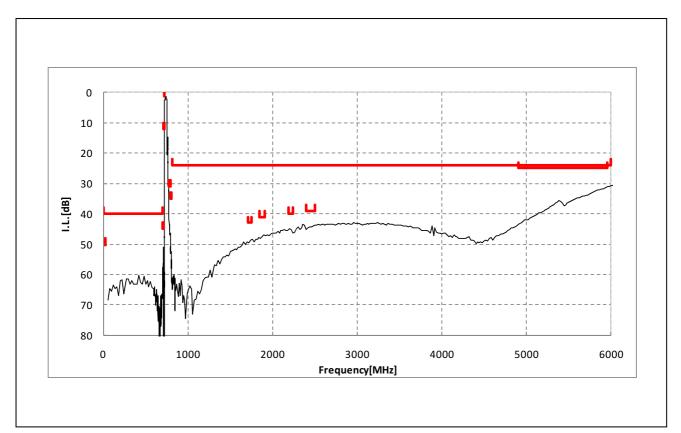
<sup>\*</sup> Typical value at 25±2deg.C



### **Electrical Characteristic**

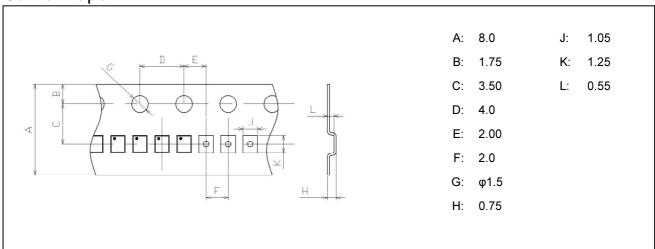
## < Single Filter >



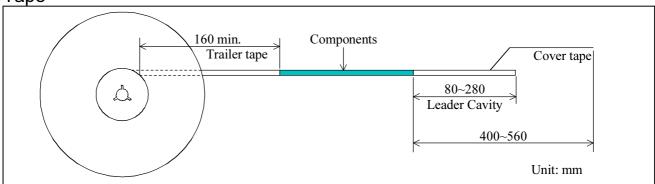


### Dimensions of Tape & Reel unit: mm

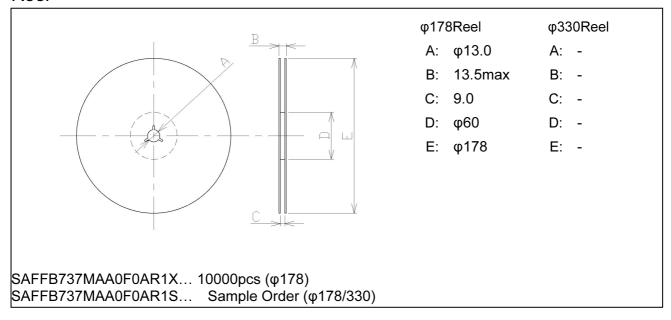
### **Carrier Tape**



#### Tape



#### Reel





### Important Notice (1/2)

#### PLEASE READ THIS NOTICE BEFORE USING OUR PRODUCTS.

Please make sure that your product has been evaluated and confirmed from the aspect of the fitness for the specifications of our product specified in the front page of this product specifications (the "Product" or "Products") when our Product is mounted to your product. All the items and parameters in this product specification/datasheet/catalog have been prescribed on the premise that our Product is used for the purpose, under the condition and in the environment specified in this specification. You are requested not to use our Product deviating from the condition and the environment specified in this specification.

Please note that the only warranty that we provide regarding the Product is its conformance to the specifications provided herein. Accordingly, we shall not be responsible for any defects in products or equipment incorporating such Products, which are caused under the conditions other than those specified in this specification.

WE HEREBY DISCLAIMS ALL OTHER WARRANTIES REGARDING THE PRODUCTS, EXPRESS OR IMPLIED, INCLUDING WITHOUT LIMITATION ANY WARRANTY OF FITNESS FOR A PARTICULAR PURPOSE, THAT THEY ARE DEFECT-FREE, OR AGAINST INFRINGEMENT OF INTELLECTUAL PROPERTY RIGHTS.

The Product shall not be used for any application which requires especially high reliability or accuracy in order to prevent defect which incurs high possibility of damage to the third party's life, body or property such as the applications listed below as item (a) to (j) (the "Prohibited Application"). You acknowledge and agree that, if you use our Products in the Prohibited Applications, we will not be responsible for any damage caused by such use.

Furthermore, YOU AGREE TO INDEMNIFY AND DEFEND US AND OUR AFFILIATES AGAINST ALL CLAIMS, DAMAGES, COSTS, AND EXPENSES THAT MAY BE INCURRED, INCLUDING WITHOUT LIMITATION, ATTORNEY FEES AND COSTS, DUE TO THE USE OF OUR PRODUCTS IN THE PROHIBITED APPLICATIONS.

- (a) Aircraft equipment.
- (b) Aerospace equipment
- (c) Undersea equipment.
- (d) Power plant control equipment
- (e) Medical equipment.
- (f) Transportation equipment (vehicles, automotive, trains, ships, etc.).
- (g)Traffic signal equipment.
- (h)Disaster prevention / crime prevention equipment.
- (i) Burning / explosion control equipment
- (j) Application of similar complexity and/ or reliability requirements to the applications listed in the above.

For the avoidance of doubt, the Product is not automotive grade, and will not support such requests for automotive as below, also not support other specific requests for automotive.

- AEC-Q200
- PPAP
- IATF16949, VDA6.3
- Zero Defect program
- Long product life cycle
- Automotive 8D failure analysis and report



### Important Notice (2/2)

We expressly prohibit you from analyzing, breaking, Reverse-Engineering, remodeling altering, and reproducing our product. Our product cannot be used for the product which is prohibited from being manufactured, used, and sold by the regulations and laws in the world.

Please do not use the Product in molding condition.

This product is ESD (ElectroStatic Discharge) sensitive device.

When you install or measure this, you should be careful not to add antistatic electricity or high voltage. Please be advised that you had better check anti serge voltage.

We do not warrant or represent that any license, either express or implied, is granted under any our patent right, copyright, mask work right, or our other intellectual property right relating to any combination, machine, or process in which our Products or services are used. Information provided by us regarding third-party products or services does not constitute a license from us to use such products or services or a warranty or endorsement thereof. Use of such information may require a license from a third party under the patents or other intellectual property of the third party, or a license from us under our patents or other intellectual property.

Please do not use our Products, our technical information and other data provided by us for the purpose of developing of mass-destruction weapons and the purpose of military use.

Moreover, you must comply with "foreign exchange and foreign trade law", the "U.S. export administration regulations", etc.

Please note that we may discontinue the manufacture of our products, due to reasons such as end of supply of materials and/or components from our suppliers.

Customer acknowledges that Murata will, if requested by you, conduct a failure analysis for defect or alleged defect of Products only at the level required for consumer grade Products, and thus such analysis may not always be available or be in accordance with your request (for example, in cases where the defect was caused by components in Products supplied to Murata from a third party).

The Product shall not be used in any other application/model than that of claimed to Murata.

Customer acknowledges that engineering samples may deviate from specifications and may contain defects due to their development status.

We reject any liability or product warranty for engineering samples.

In particular we disclaim liability for damages caused by

- •the use of the engineering sample other than for evaluation purposes, particularly the installation or integration in the Product to be sold by you,
  - deviation or lapse in function of engineering sample,
  - ·improper use of engineering samples.

We disclaim any liability for consequential and incidental damages.

If you can't agree the above contents, you should inquire our sales.