

DFEG7030D-1R5M#



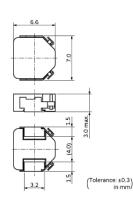
< List of part numbers with package codes > DFEG7030D-1R5M=P3



Unsuitable	Please be sure to read and comply with	
Applications	these "Precautions for use."	
	Consumer equipment,Automotive	
	infotainment/comfort equipment,	
	Automotive powertrain/safety equipment,	
	Medical equipment [GHTF A/B/C]	
	except for implant & surgery & auto	
	injector,Industrial Equipment	
Specific	Please refer to Our Website and	
Applications	specifications, etc. for information about	
	the performance, functions, quality,	
	management, and safety required for	
	the above applications, and use	
	Products after confirming the	
	performance and reliability of the actual	
	Product.	
Recommended	Automotive powertrain/safety equipment	
Applications		

Appearance & Shape





Note: If you have not downloaded this document from our official website, please note that the information provided may not be the most current.

Please download the latest datasheet of DFEG7030D-1R5M# from the official website of Murata

http://www.murata.com/en/products/productdetail?partno=DFEG7030D-1R5M%23

"#"at the end indicates the package specification code.

Notices

Rated current (Isat) is specified when the decrease of the initial inductance value at 20%. Rated current (Itemp) is specified when temperature of the inductor is raised 40°C by DC current.



Packaging	Specifications	Standard Packing Quantity
=P3	330Embossed Tape	1000

Mass (typ.)		
1 piece	0.6614g	



Attention

1. This datasheet is downloaded from the website of Murata Manufacturing Co., Ltd. Therefore, it's specifications are subject to change or our products in it may be discontinued

without advance notice. Please check with our sales representatives or product engineers before ordering.

2. This datasheet has only typical specifications because there is no space for detailed specifications.





DFEG7030D-1R5M#

Note: If you have not downloaded this document from our official website, please note that the information provided may not be the most current.

Please download the latest datasheet of DFEG7030D-1R5M# from the official website of Murata

http://www.murata.com/en/products/productdetail?partno=DFEG7030D-1R5M%23

"#"at the end indicates the package specification code.



Specifications

L size	7.0±0.3mm
W size	6.6±0.3mm
T size	3.0mm
Size code inch (mm)	2726 (7066)
Inductance	1.5µH±20%
Inductance Test Frequency	0.1MHz
Rated current (Isat) (Based on Inductance change)	7.3A(Max.) / 9.7A(Typ.)
Rated current (Itemp) (Based on Temperature rise)	7.6A(Max.) / 9.5A(Typ.)
Max. of DC resistance	0.015Ω
DC resistance	0.012Ω(Typ.)
Operating Temperature Range (Self-temperature rise is included)	-40℃ to 125℃
Class of magnetic shield	Shielded (Metal Alloy)
Absolute maximum voltage	50Vdc
Brand	Murata
Series	DFEG7030D

2 of 5

Attention

1. This datasheet is downloaded from the website of Murata Manufacturing Co., Ltd. Therefore, it's specifications are subject to change or our products in it may be discontinued

without advance notice. Please check with our sales representatives or product engineers before ordering.

2. This datasheet has only typical specifications because there is no space for detailed specifications.



Product Search Data Sheet



Note: If you have not downloaded this document from our official website, please note that the information provided may not be the most current.

Please download the latest datasheet of DFEG7030D-1R5M# from the official website of Murata

http://www.murata.com/en/products/productdetail?partno=DFEG7030D-1R5M%23

"#"at the end indicates the package specification code.

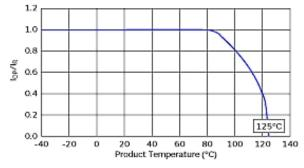


Notice For General

DFEG7030D-1R5M#

Max. current (DC, AC) as function of product temperature (derating curve).

Derating of Rated Current



3 of 5

Attention

1. This datasheet is downloaded from the website of Murata Manufacturing Co., Ltd. Therefore, it's specifications are subject to change or our products in it may be discontinued

without advance notice. Please check with our sales representatives or product engineers before ordering.

2. This datasheet has only typical specifications because there is no space for detailed specifications.





Note: If you have not downloaded this document from our official website, please note that the information provided may not be the most current.

Please download the latest datasheet of DFEG7030D-1R5M# from the official website of Murata

http://www.murata.com/en/products/productdetail?partno=DFEG7030D-1R5M%23

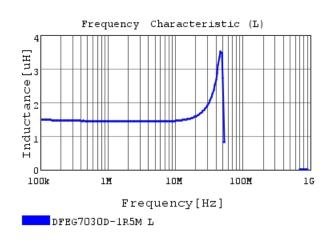
"#"at the end indicates the package specification code.

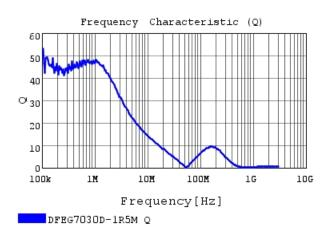
Characteristic Data

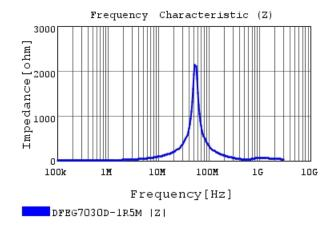
DFEG7030D-1R5M#

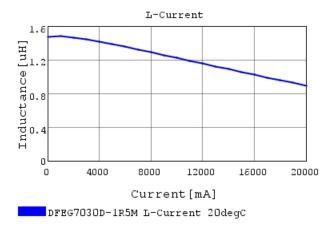
INNOVATOR IN FLECT

The charts below may show another part number which shares its characteristics.









Attention

1. This datasheet is downloaded from the website of Murata Manufacturing Co., Ltd. Therefore, it's specifications are subject to change or our products in it may be discontinued

without advance notice. Please check with our sales representatives or product engineers before ordering.

2. This datasheet has only typical specifications because there is no space for detailed specifications.

Therefore, please review our product specifications or consult the approval sheet for product specifications before ordering



4 of 5

Product Search Data Sheet

Note: If you have not downloaded this document from our official website, please note that the information provided may not be the most current.

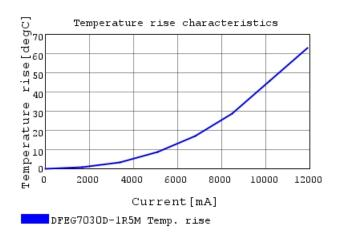
Please download the latest datasheet of DFEG7030D-1R5M# from the official website of Murata

http://www.murata.com/en/products/productdetail?partno=DFEG7030D-1R5M%23

DFEG7030D-1R5M#

INNOVATOR IN ELECTRONICS

"#"at the end indicates the package specification code.



5 of 5

Attention

1. This datasheet is downloaded from the website of Murata Manufacturing Co., Ltd. Therefore, it's specifications are subject to change or our products in it may be discontinued

without advance notice. Please check with our sales representatives or product engineers before ordering.

2. This datasheet has only typical specifications because there is no space for detailed specifications.

