

DFE322512F-1R5M#

Note: If you have not downloaded this document from our official website, please note that the information provided may not be the most current. Please download the latest datasheet of DFE322512F-1R5M# from the official website of Murata

"#"at the end indicates the package specification code.









(Metal)



< List of part numbers with package codes > DFE322512F-1R5M=P2

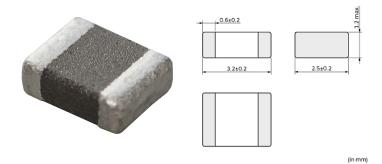


Applications

| Unsuitable | Please be sure to read and comply with | |
|--------------|--|--|
| Applications | these "Precautions for use." | |
| | Consumer equipment,Medical | |
| | equipment [GHTF A/B/C] except for | |
| | implant & surgery & auto injector, | |
| | Industrial equipment except for | |
| | transportation & facility & energy | |
| | equipment | |
| Specific | Please refer to Our Website and | |
| Applications | specifications, etc. for information about | |
| | the performance, functions, quality, | |
| | management, and safety required for | |
| | the above applications, and use | |
| | Products after confirming the | |
| | performance and reliability of the actual | |
| | Product. | |
| Recommended | Consumer equipment | |
| Applications | | |
| | | |



Appearance & Shape





Notices

Rated current (Isat) is specified when the decrease of the initial inductance value at 30%. Rated current (Itemp) is specified when temperature of the inductor is raised 40°C by DC current.



References

| Packaging | Specifications | Standard Packing Quantity |
|-----------|------------------|---------------------------------|
| =P2 | 180Embossed Tape | 3000 |

| Ma | ass (typ.) | |
|-----|------------|---------|
| 1 p | piece | 0.0587g |

1 of 4

- 1. This datasheet is downloaded from the website of Murata Manufacturing Co., Ltd. Therefore, it's specifications are subject to change or our products in it may be discontinued without advance notice. Please check with our sales representatives or product engineers before ordering.
- 2. This datasheet has only typical specifications because there is no space for detailed specifications.

Therefore, please review our product specifications or consult the approval sheet for product specifications before ordering.





DFE322512F-1R5M#

Note: If you have not downloaded this document from our official website, please note that the information provided may not be the most current.

Please download the latest datasheet of DFE322512F-1R5M# from the official website of Murata

http://www.murata.com/en/products/productdetail?partno=DFE322512F-1R5M%2

"#"at the end indicates the package specification code.



Specifications

| L size | 3.2±0.2mm |
|---|------------------------|
| W size | 2.5±0.2mm |
| T size | 1.2mm |
| Size code inch (mm) | 1210 (3225) |
| Inductance | 1.5µH±20% |
| Inductance Test Frequency | 1MHz |
| Rated current (Isat) (Based on Inductance change) | 3900mA |
| Rated current (Itemp) (Based on Temperature rise) | 3000mA |
| Max. of DC resistance | 0.048Ω |
| Operating Temperature Range (Self-temperature rise is included) | -40°C to 125°C |
| Class of magnetic shield | Shielded (Metal Alloy) |
| Absolute maximum voltage | 20Vdc |
| Brand | Murata |
| Series | DFE322512F |

2 of 4

Attention

1. This datasheet is downloaded from the website of Murata Manufacturing Co., Ltd. Therefore, it's specifications are subject to change or our products in it may be discontinued without advance notice. Please check with our sales representatives or product engineers before ordering.

2. This datasheet has only typical specifications because there is no space for detailed specifications.

Therefore, please review our product specifications or consult the approval sheet for product specifications before ordering.



a Sheet information provided may not be the most current.

Please download the latest datasheet of DFE322512F-1R5M# from the official website of Murata

Note: If you have not downloaded this document from our official website, please note that the

http://www.murata.com/en/products/productdetail?partno=DFE322512F-1R5M%2

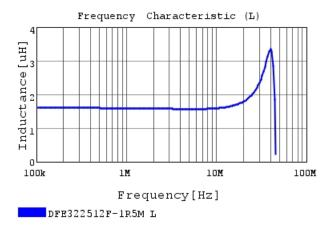
"#"at the end indicates the package specification code.

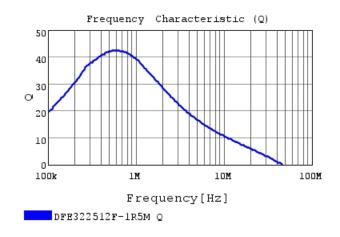


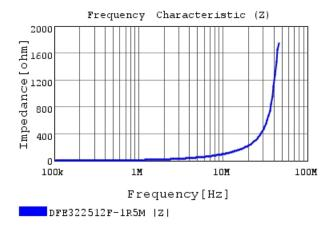
Characteristic Data

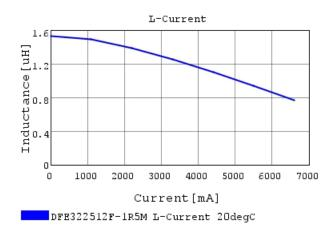
DFE322512F-1R5M#

The charts below may show another part number which shares its characteristics.









3 of 4

Attention

1. This datasheet is downloaded from the website of Murata Manufacturing Co., Ltd. Therefore, it's specifications are subject to change or our products in it may be discontinued without advance notice. Please check with our sales representatives or product engineers before ordering.

 $2. This \ data{sheet has only typical specifications because there is no \ space for \ detailed \ specifications.}$

Therefore, please review our product specifications or consult the approval sheet for product specifications before ordering





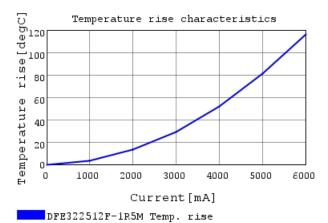
DFE322512F-1R5M#

Note: If you have not downloaded this document from our official website, please note that the information provided may not be the most current.

Please download the latest datasheet of DFE322512F-1R5M# from the official website of Murata

http://www.murata.com/en/products/productdetail?partno=DFE322512F-1R5M%2

"#"at the end indicates the package specification code.



4 of 4

Attention

1.This datasheet is downloaded from the website of Murata Manufacturing Co., Ltd. Therefore, it's specifications are subject to change or our products in it may be discontinued without advance notice. Please check with our sales representatives or product engineers before ordering.

2. This datasheet has only typical specifications because there is no space for detailed specifications.

Therefore, please review our product specifications or consult the approval sheet for product specifications before ordering.

