

Product Search Data Sheet

Note: This datasheet may be out of date.

Please download the latest datasheet of CFWLA450KGFA-B0 from the official website of Murata Manufacturing Co., Ltd.

http://www.murata.com/en-us/products/productdetail?partno=CFWLA450KGFA-B0

CFWLA450KGFA-B0









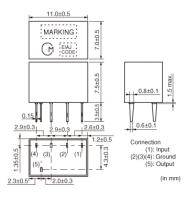
Applications

Unsuitable	Please be sure to read and comply with		
Applications	these "Precautions for use."		
Specific Applications	Consumer equipment		
	Please refer to Our Website and		
	specifications, etc. for information about		
	the performance, functions, quality,		
	management, and safety required for		
	the above applications, and use		
	Products after confirming the		
	performance and reliability of the actual		
	Product.		



Appearance & Shape







Packaging Information

Packaging	Specifications	Standard Packing Quantity
-B0	Bulk	150



Features

CFWLA series for AM use is one of the most suitable intermediate filters, having such distinctive features as high selectivity, high stability, high attenuation, and adjustment-free operation. Additionally, its easy matching with IC helps create an easy circuit design. Especially, CFWLA_Y series improves the frequency fidelity in the high sound area of an AM stereo with its wide band and flat characteristics of group delay time.

1 of 3

Attentior

1. This datasheet is downloaded from the website of Murata Manufacturing Co., Ltd. Therefore, it's specifications are subject to change or our products in it may be discontinued without advance notice. Please check with our sales representatives or product engineers before ordering.

2. This datasheet has only typical specifications because there is no space for detailed specifications.

Therefore, please review our product specifications or consult the approval sheet for product specifications before ordering





OVATOR IN ELECTRONICS

CFWLA450KGFA-B0

Note: This datasheet may be out of date.

Please download the latest datasheet of CFWLA450KGFA-B0 from the official website of Murata

Manufacturing Co., Ltd.

http://www.murata.com/en-us/products/productdetail?partno=CFWLA450KGFA-B0



Specifications

Operating Temperature	-20°C to 80°C	
Range	Lead	
Elements	6	
Center Frequency	450.0kHz	
Nominal Center Value	No	
6dB Bandwidth	fn±4.5kHzmin.	
Selectivity(+)	50dB[fn+10kHz]	
Selectivity(-)	50dB[fn-10kHz]	
Stop Band Attenuation	35dBmin.[within fn±100kHz]	
Insertion Loss	6.0dBmax.(at minimum loss point)	
Ripple	2.0dBmax.[within fn±3kHz]	
GDT Deviation	20μsec.	
Input/Output Impedance	2000Ω	
Mass	690mg	

2 of 3

Attention

1.This datasheet is downloaded from the website of Murata Manufacturing Co., Ltd. Therefore, it's specifications are subject to change or our products in it may be discontinued without advance notice. Please check with our sales representatives or product engineers before ordering.

2. This datasheet has only typical specifications because there is no space for detailed specifications.

Therefore, please review our product specifications or consult the approval sheet for product specifications before ordering.



Product Search Data Sheet

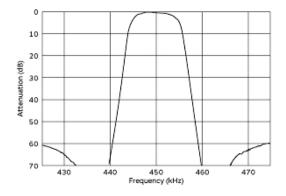
Note: This datasheet may be out of date. Please download the latest datasheet of CFWLA450KGFA-B0 from the official website of Murata Manufacturing Co., Ltd.

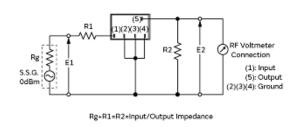
http://www.murata.com/en-us/products/productdetail?partno=CFWLA450KGFA-B0

CFWLA450KGFA-B0



Product Data





Frequency Characteristics (filter Only)

Туре	SFPLA/CFULA/CFWLA			
Item	7x7mm IFT			
Winding Specification	(1)—(2)	(2)—(3)	(4)—(6)	
(4)5 (2) (1) (Bottom view)	60T	125T	28T	
No load Qu	40			
Tuning Capacitance	180pF			

Recommended Ift

Measurement Circuit

3 of 3

- 1. This datasheet is downloaded from the website of Murata Manufacturing Co., Ltd. Therefore, it's specifications are subject to change or our products in it may be discontinued without advance notice. Please check with our sales representatives or product engineers before ordering.
- 2. This datasheet has only typical specifications because there is no space for detailed specifications.
- Therefore, please review our product specifications or consult the approval sheet for product specifications before ordering.



Matching of CERAFIL® SFPLA/CFULA/CFWLA series with IFT is decided by the Qu of IFT and IFT secondary side impedance, |Z2|. Set the Qu at about 40 because a Qu value which is too high (e.g., 90) may produce ripple in the waveform. It is recommended to match the impedance of |Z2| with that of the CERAFIL®.