Note: This datasheet may be out of date.

Please download the latest datasheet of PTGLCSAS4R7K6B51A0 from the official website of Murata Manufacturing Co., Ltd.

http://www.murata.com/en/products/productdetail?partno=PTGLCSAS4R7K6B51A0

PTGLCSAS4R7K6B51A0









Applications

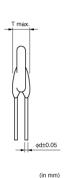
| Unsuitable | Please be sure to read and comply with | |
|-----------------------|--|--|
| Applications | these "Precautions for use." | |
| Specific Applications | Automotive powertrain/safety equipment Please refer to Our Website and specifications, etc. for information about the performance, functions, quality, management, and safety required for the above applications, and use | |
| | Products after confirming the performance and reliability of the actual | |
| | Product. | |



Appearance & Shape









Packaging Information

| Packaging | | Standard Packing Quantity |
|-----------|-----------|---------------------------------|
| A0 | Ammo Pack | 1500 |



Features

- 1. Useful protective threshold current range with a wide temperature range.
- 2. Small fluctuation in the circuit due to resistance tolerance +/-
- 3. Quick operating time due to small size compared with conventional products.
- 4. Best suited to meet the requirements of power supply and motor protector. Error-free operation is assured by rush current.
- 5. Circuit is protected until current is turned off.
- 6. Restores the original low resistance value automatically once the overload is removed.
- 7. Non-contact design leads to long life and no noise. Durable and strong against mechanical vibration and shock because it is a solid element.
- 8. Lead (Pb) is not contained in the terminations.

1 of 3

1. This datasheet is downloaded from the website of Murata Manufacturing Co., Ltd. Therefore, it's specifications are subject to change or our products in it may be discontinued without advance notice. Please check with our sales representatives or product engineers before ordering.

2. This datasheet has only typical specifications because there is no space for detailed specifications.

Therefore, please review our product specifications or consult the approval sheet for product specifications before ordering



Product Search Data Sheet

Note: This datasheet may be out of date. $Please\ download\ the\ latest\ data sheet\ of\ PTGLCSAS4R7K6B51A0\ from\ the\ official\ website\ of\ Murata$ Manufacturing Co., Ltd.

http://www.murata.com/en/products/productdetail?partno=PTGLCSAS4R7K6B51A0

PTGLCSAS4R7K6B51A0



Specifications

| Max. Voltage | 140V |
|--|----------------|
| Hold Current(25°C) | 393mA |
| Hold Current (2) | 236mA |
| Measure Condition of Hold Current (2) | (at +85°C) |
| Hold Current (3) | 165mA |
| Measure Condition of Hold Current (3) | (at +105°C) |
| Trip Current(25°C) | 523mA |
| Trip Current(2) | 666mA |
| Measure Condition of Trip Current(2) | (at -40°C) |
| Max. Current | 3.5A |
| Resistance (25°C) | 4.7Ω |
| Resistance Value Tolerance (at 25°C) | ±10% |
| Curie Point(typ.) | 130℃ |
| Power Consumption(typ) | 2.3W |
| Operating Temperature Range | -40°C to 125°C |
| D- Outer Dimension | 11.5mm |
| Thickness | 4.5mm |
| H- Height | 16.5mm |
| F- Lead Space | 5mm |
| d- Lead Diameter | 0.6mm |
| Shape | Lead |
| Mass | 1.14g |
| MSL | N |

2 of 3

1. This datasheet is downloaded from the website of Murata Manufacturing Co., Ltd. Therefore, it's specifications are subject to change or our products in it may be discontinued without advance notice. Please check with our sales representatives or product engineers before ordering.

2. This datasheet has only typical specifications because there is no space for detailed specifications.

Therefore, please review our product specifications or consult the approval sheet for product specifications before ordering.



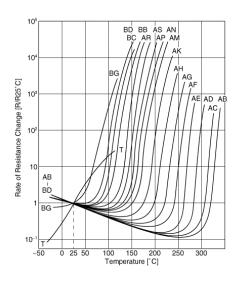
Note: This datasheet may be out of date. Please download the latest datasheet of PTGLCSAS4R7K6B51A0 from the official website of Murata Manufacturing Co., Ltd.

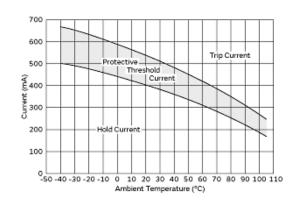
http://www.murata.com/en/products/productdetail?partno=PTGLCSAS4R7K6B51A0

PTGLCSAS4R7K6B51A0

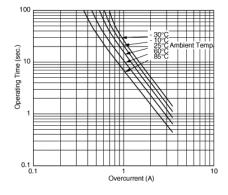


Product Data





Resistance-Temperature Charac.



Protective Threshold Current Range

Operating Time (Typical Curve)

3 of 3

- 1. This datasheet is downloaded from the website of Murata Manufacturing Co., Ltd. Therefore, it's specifications are subject to change or our products in it may be discontinued without advance notice. Please check with our sales representatives or product engineers before ordering.
- 2. This datasheet has only typical specifications because there is no space for detailed specifications.
- Therefore, please review our product specifications or consult the approval sheet for product specifications before ordering.

