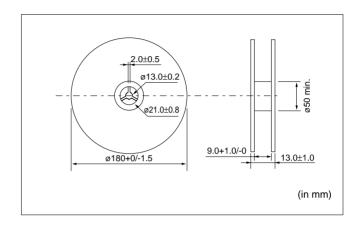
■ Minimum Quantity Guide

Part Number	Quantity (pcs.)	
	Paper Tape	Embossed Tape
NCP15	10000	-
NCP18/NCG18	4000	-

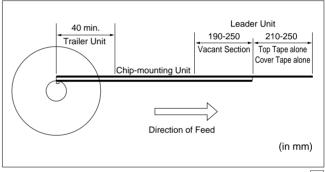
■ Chip Type/Tape Carrier Packaging

1. Dimensions of Reel



2. Taping Method

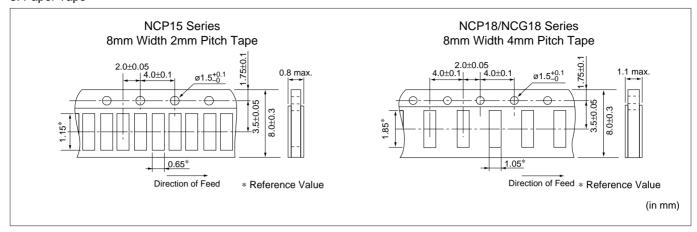
- (1) A tape in a reel contains Leader unit and Trailer unit where products are not packed. (Please refer to the figure at right.)
- (2) The top and base tapes or plastic and cover tape are not stuck at the first five pitches minimum.
- (3) A label should be attached on the reel. (MURATA's part number, inspection number and quantity should be marked on the label.)
- (4) Taping reels are packaged.



Continued on the following page.

Continued from the preceding page.

3. Paper Tape



(1) Other Conditions

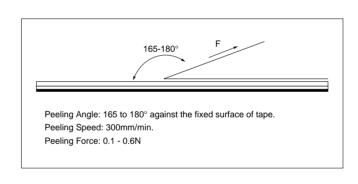
1) Packaging

Products are packaged in the cavity of the base tape and sealed by top tape and bottom tape.

2 Tape

Top tape and bottom tape have no joints and products are packaged and sealed in the cavity of the base tape, continuously.

(2) Peeling Force of Top Tape



(3) Pull Strength

Pull strength of top tape is specified at 10N minimum.
Pull strength of bottom tape shall be specified 5N minimum.